

## PRODUCT CATALOG



# **SATEC**



13x SERIES

Multifunctional Power Meters



6

SMART GRID SOLUTIONS 18
PMU & Pole-Top Monitoring



PRO SERIES 8
Next Generation Power Meters



DC ACCESSORIES 19
Hall Effect Sensors & More



BFM SERIES 10
Branch Feeder Monitor & Fault Recorder



HACS
High Accuracy Current Sensors



17x SERIES 12
PQ Analyzers & Power Meters



DISPLAYS & ACCESSORIES
Displays / Gateways



DC METERING

DC Metering with SATEC Analyzers



PAS 22
Power Analysis Software



PM180
Power Quality Analyzer
& Fault Recorder / PMU



**EXPERTPOWER** 23
Energy Management System



EM720/EM920 16
Revenue Meter
& Power Quality Analyzer



COMPARISON TABLE
Tech Specs at a Glance
26

## THE EXPERTS IN ENERGY MANAGEMENT



Founded in 1987, SATEC is a solutions-oriented global leader in specialty solutions for power metering; from research to development and manufacturing. Over the past several decades, our high-quality power meters, analyzers and software have been implemented by leading utility and industrial icons worldwide, ever evolving by responding to continuously changing requirements set forth by our clients. Our greatest strength lies in our deep technological expertise, and our ability to provide flexible solutions for a wide range of customer applications.

SATEC exports to over 60 countries throughout the EMEA, NA, LATAM & APAC markets. Our worldwide distribution network provides local marketing services and prompt professional support.

#### SATEC AT A GLANCE

SATEC is a solution-oriented company, and we work hard to comply with requirements of the latest standards during the product design phase.

## **Power Quality Analysis**



The functionality of the Power Quality
Analyzer lies at the heart of SATEC
instruments, whether as the PM175 dedicated
power analyzer or as the EM720/EM920 series,
which combines power quality analysis with
revenue grade metering.

With our PM180 now certified as Class A IEC 61000-4-30, Edition 3, SATEC takes pride in being a global leader of power quality metering.

## **Substation Monitoring**



Since its establishment, SATEC has implemented the most up-to-date communication protocols and interfaces, making SATEC meters the go-to product for statistical metering and SCADA-driven control departments in utilities, for metering HV and MV

substations. Combined with advanced I/O extensions and full connectivity, SATEC meters are often applied as "mini RTUs".

## **Industrial Power Metering**



Featuring advanced data-logging capabilities, measured and calculated parameters, and parameter-based setpoint triggers, our meters are ideal for monitoring industrial processes and optimizing power efficiency. Straightforward examples are smart transducer

functionality for alerting and adjusting process loading to phase failures, and real-time energy management, allowed by SCADA-driven protocols (IEC 60870-5-101/104; DNP3).

## **Commercial Revenue Metering**



All SATEC meters feature a minimum accuracy of Class 0.55/0.25 per IEC 62053-22, and Class 0.5/0.2 per ANSI C12.20 for kWh readings, exceeding minimal revenue-meter requirements. Offering multi-channeled meters, UL and MID certified meters and

unique SaaS billing platforms, SATEC caters to commercial users and property managers such as shopping centers, office buildings, etc.

## SATEC STANDS OUT...

## LET'S TELL YOU WHY:

## Modularity



Aspiring to tailor-fit our customers with the precise solution and features they need, SATEC takes modularity to the extreme, offering a selectable variety of communication options, digital and analog I/O options, selectable functionality and other features.

#### "All in One"



Designed using a modular approach, our devices can host an astounding variety of functionalities. In addition to its base function, a power quality analyzer can serve simultaneously as a fault recorder, Phasor Measurement Unit (per IEEE C37.118) and Bay Controller or transducer, extensively utilizing

modular I/O options. This allows revolutionary substation design, resulting in cost reduction.

## **Durability and Reliability**



As a global manufacturer, our products have continuously evolved over the past 30 years, incorporating the most stringent requirements of utilities and users from around the globe. Our products comply with harsh environmental requirements, maintaining functionality in temperatures

as low as -40°C and as high as 70°C, or under humidity up to 98%. Galvanic (transformer) isolation and similar design provides resilience up to 4kV (RMS) and 12kV (impulse).

## Connectivity

- MODBUS101/104DNP3
- OPEN

OPEN PROTOCOL







Featuring trending protocols, such as Modbus, DNP3, BACnet, IEC 61850 and IEC 60870-5-101/104, our devices aim for ultimate connectivity and SCADA compatibility. Cellular communication modules, dual port ethernet and PROFIBUS communication modules are examples for communication agility on the hardware level.

## Accuracy







If you are measuring power, you want to do so accurately. Otherwise, why measure? SATEC takes accuracy to the next level, introducing a "one-CT" system in which our meters feature integral remote current sensors, metering loads directly, thus eliminating the extra error factor incurred by an external CT.

SATEC complies with the most advanced accuracy standard for Power Metering and Monitoring Devices (IEC 61557-12:2018, PMD), exceeding the standard kWh metering standard (IEC 62053-22).

## **CERTIFICATION**

At SATEC we pay special attention to the quality and reliability of our products by a thorough verification of each product and system at every stage of its lifetime.

SATEC is committed to uncompromising compliance with the highest requirements in the energy field, and our devices comply with the most demanding international standards. Standard compliance is tested by world acknowledged independent labs. Our quality system is ISO9001:2015 certified, and our laboratory is certified in accordance with ISO/IEC 17025. As of 2021, SATEC is also ISO 27001 certified for Information Security Management.



- \* Note: products may comply with some standards only
- \*\* For UL approved specifications: please see each individual product manual





























**MV90** 

## 13X SERIES Multifunctional Power Meters









PM135

EM132

EM133

## SATEC's Powerful SCADA-Ready Series

The PM13x/EM13x family are multifunctional 3-phase power meters. Equipped with capabilities for revenue metering, harmonics analysis and datalogging, they are widely installed in a variety of different industrial and utility applications.

Featuring a variety of communication ports (in addition to a built-in RS485 port) and a wide range of communication protocols, the PM13x/EM13x are widely integrated in SCADA systems for industrial and substation power monitoring and revenue metering.

With extensive I/O module options, combined with measured and calculated parameters, these units act as extremely affordable "mini bay-controllers".

#### **DC Metering**

PM130: high accuracy (starting 0.2%) Direct metering of DC systems is performed via shunt resistors. For further information see page 13.

#### **FEATURES**

#### **Measured/Calculated Parameters**

- Power & Energy: V,I,Hz, cos \( \phi \) (PF); V/I unbalance; kW/kVA, kWh/kVAh (active/reactive, import/export)
- Hi-res Frequency: 0.001 Hz reading resolution
- Power Quality: individual harmonics (V and I): up to the 40<sup>th</sup>. THD, TDD & K-Factor (unavailable for EM132)

#### **Supported Frequencies**

25, 50, 60, 400 Hz

#### **Current Input Options**

- Standard CT input (1A or 5A)
- 40mA input (SATEC HACS)
- Direct connection (63A; EM13X only)

Time-stamp: for event/data logging

- Nominal: 0-690V AC: 0-670V DC\*
- Operational: 15-828V AC; 0-804V DC\*
- \* (DC @ PM130 PLUS; 0-1,500V DC with VRM)

#### **Revenue Meter**

- Exceeds Class 0.5S accuracy
- MID approved (EM133)
- Time of Use (TOU) tariffs
- Anti-tamper design
- Built-in Infrared port

Built-in I/Os (EM133): 1 relay + 2 DI

#### **Communication Protocols**

Modbus RTU, IEC 60870-5-101/104, DNP 3.0, PROFIBUS DP, DLMS

#### Alarm, Control & Data-Logging

- 16 programmable setpoints
- Up to 8MB for data-logging

#### **Voltage Inputs**





DIGITAL IN/OUT



OPEN PROTOCOL













2<sup>nd</sup> Comm. Port

Small form

One of the following:

- Ethernet (TCP/IP)
- PROFIBUS
- RS232/422/485
- Cellular Modem \* PM13x: 3G EM13x: 3G / 4G / CAT-M
- WiFi
- \* Optional: 2 AI in module
- \*\* Module & accessories available in certain regions only



**Analog Outputs** 

Small form

4 analog outputs, selection of ranges upon order:

- □ ±1mA
- 0-20mA
- 0-1mA
- 4-20mA
- 0-5mA
- □ ±5mA



Digital I/O

Small form

- 4 Digital Inputs (dry contact), including:
  - 2 EM Relay outputs250V AC / 5A
  - 2 SSR outputs 250V
     AC/DC / 0.1A
  - RTC battery backup for TOU (PM130 PLUS only)
- 8 Digital Inputs (dry contact)



Digital I/O

Large form

Comprehensive expansion module that includes:

- 12 Digital Inputs (Dry Contact or 250 V DC)
- 4 EM Relay Outputs250V/5A AC or 4 SSR outputs(20mA, 1500 V DC)
- Optional integrated
   2<sup>nd</sup> com port:
   ETH or additional RS485

COMPARISON	PM130 PLUS / PM135	EM132 / EM133
Standard Power Supply	57.7-277V AC @ 50/60	Hz; 48-290V DC
Optional Power Supply (replaces the standard PS)	12V DC or 24/48V DC	12/24V DC <b>or</b> Self-Energized (SE) from voltage inputs: 3 phase 120-277V AC 50/60 Hz
Mounting	Panel: 4" Round / Square 96×96; DIN (supplied kit)	DIN Rail mount
Weight	1.5 lbs / 0.7 kg	1.2 lbs / 0.53 kg
Dimensions H×W×D	4.5×4.5×4.3" / 114×114×109mm	3.5×4.9×2.7" / 90×125×68.5mm











## PRO SERIES Power Meters & Power Quality Analyzer



- IEC 61850
- Dual port ethernet
- Waveform capture
- 16GB memory
- USB C port
- Class A, Ed. 3 (IEC 61000-4-30)

**Ultimate Modularity** 

of up to 4 expansion modules

The PRO Series enables the utilization

simultaneously, allowing the user to adjust

the PRO meter to any required application.

Modules are no longer mutually exclusive.

Leakage current detection

## **Ultimate Connectivity**

Featuring IEC 61850 communication protocol and dual port ethernet, the PRO meter meets and exceeds the needs of the modern digital substation, which is based on IEC 61850 topology.

## **PQ Monitoring**

The PRO Series also serves as a power quality analyzer, with Class A / S compliance for power quality analysis, generating EN50160 power quality reports.



Main Menu with Favorites Area

## Ultimate Performance

The PRO Series is SATEC's newest, state of the art power meter series for advanced power applications. With waveform recording capabilities and 16GB of storage, it is a powerful analyzer and event recorder, designed with special emphasis on user experience and ease of navigation.

## **DC Metering**

High accuracy (0.2%\*) direct metering of DC systems is performed via Hall Effect Sensors. For more information see pg. 13.

\* Meter accuracy. System accuracy set by



implemented sensors



**APPLICATIONS** 











Phasor Screen

#### **AVAILABLE MODULES**

#### Add-on I/Os

Up to 3 add-on I/O modules: up to a total of 28 I/O: 26 DI (dry/wet) / 13 DO / 1 AI / 8 AO

#### **Auxiliary power supply**

- AUX-ACDC: 88-264V AC / 125-300V DC
- AUX-DC: 24V DC (9-36V DC)



#### **FEATURES**

#### **Revenue-Grade Precision Metering**

- IEC 61557-12 class 0.2 (PMD standard)
- Accuracy (active energy): Class 0.25/0.2 per IEC 62053-22 / ANSI C12.20
- Up to 16 TOU tariff profiles; internal or external tariff control
- Anti-tamper protection seals

#### **Power Quality Monitoring**

#### & Power Measurement

- Harmonics analysis: THD of voltage and current, custom alarming, TDD, K factor, Crest factor. Individual harmonics up to the 63<sup>rd</sup> harmonic
- Voltage calculation & analysis:
  ½ cycle RMS calculation, symmetrical components, voltage dips/sags, swells, interruptions, THD & event recording
- Waveform capture and screen display of waveforms and Power Quality data
- Hi-res Frequency: 0.0001 Hz resolution
- EN50160 reports

#### Communication

- Ports
  - 2 × ETH (independent interfaces), USB, RS485, Optical Port (IR) supporting IEC 62056-21
- Protocols
  - IEC 61850 (MMS and Goose support)
  - Modbus RTU/TCP, MODBUS Master
  - DNP3/DNP3.0/TCP (level 2)
  - IEC 60870-5-101/104
  - □ IEC 62056-21
  - DHCP support, PRP

#### **Current Input Options**

- 1A or 5A inputs from CT secondary
- 40mA input (SATEC HACS, or DC Hall Effect Sensor)
- 4<sup>th</sup> current input (neutral current)
- LPCT inputs

#### **Dual Panel Mounting (PM335)**

4" Round; Square 96x96

#### **Voltage Inputs**

- Nominal: 400/690V AC (L-N/L-L)
- Operating range:10-1000V AC / 10-820V DC\*
- LPVT inputs

#### **On-Board Inputs / Outputs**

Built-in I/Os (optional): 2 digital input; 1 SSR output; 1 analog input

#### **Programmable Logical Controller**

- 64 control setpoints; programmable operate and release delays
- OR/AND logic, extensive triggers, programmable thresholds and delays
- 16 user-definable data logs

#### **Power Supply**

- 90-332V AC / 40-290V DC
- Optional aux. power supply module: 88-264V AC / 125-300V DC
- \* Extended range, up to over 3,000V DC is possible with the VRM module. See page 19.





DIGITAL IN/OUT



OPEN PROTOCOL



DUAL PORT ETHERNET









## BFM-II Branch Feeder Monitor & Fault Recorder

- Up to 54 single-phase circuits (18 three-phase)
- Individual harmonics analysis
- 36 channel distributed fault recorder and waveform capture
- SCADA-ready protocols (IEC 60870-5-101/104; DNP3; BACnet)
- Measures 2 independent voltage sources

Up to 2 independent 3ph voltage inputs (self energized power supply) 3x(120/208-277/480V AC) Current-circuit modules: up to 18 channels: either 18 3-phase or 54 single phase



## Multi-Circuit Meter for Substation Monitoring & Multi-tenant Billing





With Class 0.5S accuracy, multi-tariff (TOU) metering and anti-tamper design, these multi-circuit meters an ideal revenue metering solution for multi-tenant facilities.

The number of metered circuits per device is selectable, as is the option of adding on digital and analog I/Os, used as status indicators or pulse counters for the integration of other pulse generating devices, such as water and gas meters.

#### **Dual Voltage Input**

Provided as an extra 3-phase voltage input module, this feature is intended for metering 2 independent power sources. For example, an MV transformer and parallel PV installation. This is a practical solution for distribution substations equipped with two transformers.

#### **BFM136**

The BFM136 (1<sup>st</sup> gen.) is a TOU energy meter, equipped with 12 three-phase current inputs (non-modular, no I/O).

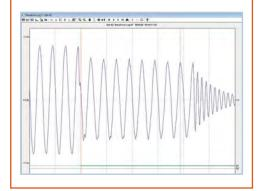
#### **DIGITAL FAULT RECORDER (DFR)**

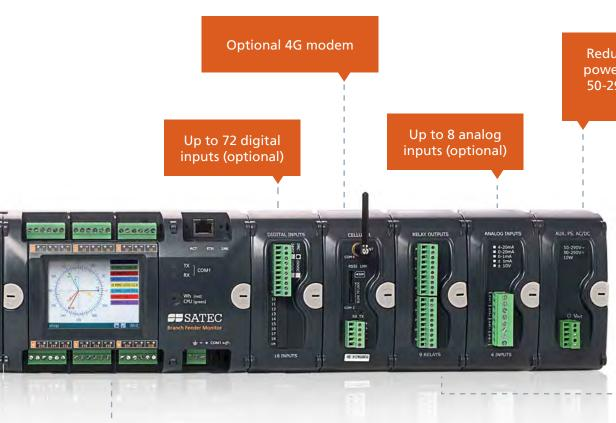


This advanced feature utilizes the BFM-II as a centralized fault recorder and monitors up to 12 three phase feeders, capturing

complete waveforms and recording fault currents up to  $40 \times In$ .

The BFM-II-DFR combines multi-circuit fault-recording, metering and control functionality, providing a complete solution for substation and industrial automation.





Redundant aux. AC/DC power supply (optional) 50-290V AC (50/60 Hz), 40-290V DC

Up to 18 relay outputs (optional)

#### **FEATURES**

- High Accuracy Current Sensors: The BFM-II is designed to work with SATEC HACS CTs (see pg. 20) or flex clamps (Rogowski Coil)
- Revenue Metering: TOU enabled with 8 energy/demand registers × 8 tariffs, 4 seasons × 4 types of days, 8 tariff changes per day. Anti-tamper casing for current inputs
- Energy Profiling: Automatic 120-day profile for energy and maximum demand readings for each submeter
- Power Quality: Voltage and current harmonics (up to the 25<sup>th</sup>), voltage sags, voltage swells and interruptions

- Event Recorder: Logging internal diagnostic events and setpoint operations
- Data-Logging: Programmable periodical data logs for each submeter
- Programmable Controller:
   4 programmable control setpoints
   for each submeter
- Communication Ports: Standard RS485, Ethernet and USB
- Cellular Communication: Optional
- Communication Protocols:
   Modbus RTU, DNP3.0,
   IEC 60870-5-101/104, BACnet











#### **Current Input Options**

HACS: 100A-3,000A

RS5: 5A HACS

FLEX: 3V AC (Rogowski)

Input module types can be combined









## PM17X SERIES PQ Analyzers & Power Meters



# Power Quality Analyzer & Class 0.2S Power Meter IEEE 1159 / EN50160 / GOST 32144

#### PM175 / PM174 POWER ANALYZERS

**PM175** provides the full range of power quality monitoring, logging and statistics according to EN50160 and GOST 32144. **PM174** provides the same performance in accordance with IEEE 1159, with optional fault recorder functionality.

#### **PM172 POWER METER**

PM172 is a highly accurate (Class 0.2S) power meter with basic PQ monitoring, such as harmonics, THD, TDD and K-factor.

#### LPIT SENSOR INTERFACE



Tested and approved by ABB for this application, the PM174/5 interface with a variety of ABB MV sensors serving as PTs, CTs or PT/CT combos, via RJ45 V/I inputs.

#### **FEATURES**

#### **Multi-Functional 3-Phase Power Meter**

- Voltage, current, power, energy, power factor, frequency, voltage/current unbalance, load profile
- ABB KEVA/KECA/KEVCY sensor interface.
   See <u>SATEC</u> website for detailed list
- 16 programmable setpoints
- Built-in: 2 DI + 2 DO
- Optional: 2 AO / 2 AI / 2 DI + 2 DO

#### **Multi-Tariff Revenue Meter**

- Accuracy class 0.2 / 0.2S in accordance with ANSI C12.20 / IEC 62053-22
- Time of Use (TOU) tariffs

#### **Advanced Power Quality Analysis**

 EN50160, IEEE 1159 or GOST 32144-2013 reports and statistics

- PQ event logging & 6-channel waveform recording (3 voltage + 3 current)
- Harmonics & inter-harmonics per IEC 61000-4-7 (up to the 63<sup>rd</sup>)
- Voltage and current THD, TDD, K-Factor
- Flicker per IEC 61000-4-15
- Dips, swells, interruptions and transient recording with waveforms

#### **Event/Data Log**

- Power quality event/data logging
- Logging more than 100 parameters
- Real-time stamp logging

#### **Measured Voltage Range**

Nominal: 0-690V (L-L)

#### Fault Recorder (PM174)

Recording faults up to 20 x In

#### weasured voltage hange













#### **Current Input Options**

- Standard 1A or 5A inputs
- 40mA inputs for SATEC HACS CTs

#### **Power Supply**

- AC/DC: 85-264V AC, 88-290V DC
- Optional: 12V DC, 24V DC, 48V DC

#### Communication

- 2 independent communication ports (RS232/422/485, ETH, PROFIBUS DP)
- Protocols: Modbus RTU, ASCII, DNP 3.0

#### **Construction & Durability**

- Full galvanic isolation of voltage and current measuring circuits: 6 kV Impulse
- □ Dual panel mount: 4" Round; 96×96 Sq.







## **DC METERING**

Systems that either produce or consume direct current are becoming commonplace. This includes commercial clients and industrial applications, raising the demand for accurate metering of DC systems. SATEC has adapted several products for compatibility with DC metering via Hall Effect Sensors. This enables accurate metering of DC systems, combining the familiar SATEC features of datalogging, high-accuracy and our advanced communication protocols and control options.

#### **Compatible Meters**

PRO Series PM130 PLUS





#### **Supporting Devices**





HEPS
SATEC Hall Effect
Power Supply Module
(see pg. 19)

VRM SATEC Voltage Ratio Module (see pg. 19)



#### RENEWABLE ENERGY

Solar PV panels and wind turbines are a growing source of energy involving the production of DC electricity. The need to monitor these systems, providing accurate energy measurement before conversion to AC, is crucial for reflecting true efficiency and conversion losses.

#### **TRANSPORTATION**

Countries are making considerable investment in mass transportation infrastructure, including railway transit. Electrification is the modern norm, with systems designed quite often for DC current, making DC power measurement of paramount importance.



Running 24/7, datacenter operators constantly strive better Power Usage Effectiveness of the energy consumed by the servers. Datacenters based on DC system architecture are a trend that is more economical with equipment, requiring less space and maintenance, while at the same time improving reliability and efficiency.

#### **INDUSTRIAL PROCESSES**

Electrochemical processes, such as aluminum smelting, are conducted in direct current. Consuming an extraordinary amount of energy, these processes are extremely sensitive to changes in current supply, making accurate metering critical. Battery charging is another commonplace example for a DC application.



#### **FEATURES**

- Average and Real Time values:
   Voltage, Current, Power, Bidirectional DC energy calculation
- Events & Data logs
- Voltage range: 20-3,000V DC\*
- Current range: up to 3,000A DC\*\*
- Energy metering accuracy: starting 0.2% \*\*
- External power supply is required
- Additional adaptor is required for voltage measurement above 800V DC
- \*\* Depending on type of DC Hall Effect Sensor







## PM180 Multifunction Power Quality Analyzer

Standard communication: Ethernet, RS485, USB & IRIG-B Wide range of digital & analog I/Os

Auxiliary PS



Four galvanically isolated voltage channels



Four galvanically isolated current channels up to 40 x In



## The Heart and Backbone of SATEC Versatility and Functionality

An IEC 61000-4-30 Class A Edition 3 certified power quality analyzer, the PM180 is a modular device that can house up to 3 additional add-on cards, providing a variety of functionality. This "all in one" device enables a design that is economical in cost and space, enhancing versatility.

# Functionality & Applications

#### **SEQUENCE OF EVENTS**

Viewing events in a timestamped sequence: digital input and relay output events, fault events and setpoint events. SoE Log reports establish links between the recorded events and other database records, indicating any existing correlation.



## POWER QUALITY ANALYZER

Class A, Edition 3 certified (IEC 61000-4-30:2015), the PM180 complies with the most

up-to-date requirements of power quality analyzers, generating EN50160 reports and logging waveform captures.



## IEC 61850 DIGITAL SUBSTATION

IEC 61850 with GOOSE, MMS messaging and Interlocking Logic are becoming the default

design for the modern substation. With the launch of the PM180, SATEC pioneered the implementation of this advanced communication platform, constantly keeping it up to date.



## FAULT RECORDER / DISTANCE TO FAULT

Measuring currents rated at  $40 \times In$ , the PM180 serves as a distributed fault

recorder, triggered by event or DI.

Advanced algorithms enable Distance to
Fault calculation.



## PHASOR MEASUREMENT UNIT (PMU)

Featuring both IEEE
C37.118.2 protocol and
IEC 61850-90-5, the SATEC
PMU module is a unique

solution communicating with 3<sup>rd</sup> party Phasor Data Concentrators. It is also known as the synchrophasor component of the Wide Area Monitoring System (WAMS). See page 18.







PORTABLE EDL180 ANALYZER

PM180 DFR: ZERO-OUTAGE RETROFIT

PHASOR MEASUREMENT UNIT

#### **FEATURES**

#### **Multi-Functional 3-Phase Power Meter**

- V/I (4 CH current), power, energy (Class 0.2S),
   PF, demands, unbalance, load profile
- Special additional AC/DC voltage input (up to 400V AC / 300V DC)
- Hi-res Frequency: 0.0001 Hz
- Fast Transient detection
   (17 μs @ 60Hz / 20 μs @ 50Hz)

#### **Digital Fault Recorder (DFR)**

- Recording fault currents up to 20 x In (40 x In with DFR module)
- Pre and post fault recording
- Distance to fault calculations
- Fault reports
- Up to 48 fast DI (update every 1 ms)
- Sequence of events with 1 ms accuracy

#### **Phasor Measurement Unit**

- □ IEEE C37.118.1 compliance
- M-Class & P-Class functionality
- Multi-protocol: IEEEE C37.118.2 & IEC 61850-9-5 over UDP / TCP
- PTP / IRIG-B time sync

#### **Advanced Power Quality Analysis**

- □ IEC 61000-4-30 Class A compliance
- □ IEEE 1159, EN50160 or GOST 32144-2013
  PQ analysis, statistics & reports
- Detection and logging of sags/swells, interruptions and transients
- Harmonics & inter-harmonics in accordance with IEC 61000-4-7
- Directional power harmonics
- Voltage and current THD, current TDD and K-factor
- Flicker measurement in accordance with IEC 61000-4-15
- Detection and logging of transients
- 4 voltage and 4 current inputs for fast waveform recording
- Up to 56 channel simultaneous recording (7 AC, 1V AC/DC, & 48 digital inputs)
- Disturbance Direction Detection: indicating upstream or downstream direction of sags and swells

#### **Control & Alarm Functions**

64 programmable setpoints

#### **Module Configuration**

- 3 slots for hot swap plug-in I/O modules
- Up to 3 modules of 16-channel DI
- Up to 3 modules of 8-channel RO
- Up to 2 modules of 4-channel AI/AO
- Accurate time sync. (SNTP, DI, IRIG-B)

#### **Multiple Comm. Ports & Protocols**

- Standard communication: Ethernet, USB, RS232/485
- Optional communication:
   IR, front USB, Fiber Optic Ethernet,
   second RS422/485
- Ethernet: optional 2 Ethernet ports for 10/100 Base-T redundancy with fiber optic module
- Standard protocols: Modbus RTU, ASCII, Modbus/TCP, DNP 3.0, DNP3/TCP
- □ IEC 60870-5-101/104
- Optional protocol: IEC 61850 ed. 2 (MMS and GOOSE Messaging)







MODBUS101/104DNP3

OPEN PROTOCOL







## EM720/EM920 Revenue Meter & Power Quality Analyzer

## The Ultimate Hybrid

The eXpertMeter™ Series are multifunctional power analyzers, delivering in a single device two functionalities that are present in every substation:

- PQ Analyzer & Power Meter, typically required by utility SCADA teams
- Revenue Meter, typically operated and read by the utility billing department

Combining these functions simplifies design and eliminates redundancy.

The **EM720** complies with IEC standards. The **EM920** is a socket meter compliant with ANSI standards.

#### **Transformer/Line Losses Calculation**

Based on parameters such as copper losses and iron losses, this unique economical feature enables the meter to establish accurately calculated transformer losses. This eliminates the need to construct a costly high-voltage metering point, which would require a metering cubicle, CT and PT.



Class 0.2S Revenue Meter



Cutting Edge Power Quality Analyzer



Fast Transient & Fault Recorder

#### **FEATURES**

#### **Multi-Functional Power Meter**

- Voltage, current (including neutral current), power, energy, power factor, frequency, voltage/current unbalance, load profile
- Precise 0.06% measurements for V/I

#### **Multi-Tariff Revenue Meter**

- Accuracy class 0.2S in accordance with IEC 62053-22 / ANSI C12.20
- Time of Use (TOU) tariffs to meet any billing requirements (8 tariffs, 4 seasons)
- Unique anti-vandalism, anti-tampering & self-test features
- Calculation of transformer and transmission line losses (8 points, PT & CT)

#### **Advanced Power Quality Analysis**

- Power Quality Analysis in accordance with IEC 61000-4-30 Class A
- Built-in EN50160 statistics & reports
- GOST 32144-2013 (EM720 only)
- Harmonics & Inter-harmonics in accordance with IEC 61000-4-7
- Flicker measurement in accordance with IEC 61000-4-15
- Waveform capture
- Three voltage & four current inputs for waveform records
- Dips, swells, interruptions
- □ Fault recording up to 10×In

#### **Transient Recorder**

 High Speed Transient detection as short as 17 μs @ 60Hz / 20 μs @ 50Hz

#### **Communication Options**

- RS232 / RS485 / Ethernet /IRIG-B/ USB / 4G / IR
- Protocols: Modbus RTU, ASCII, DNP 3.0, Modbus/TCP, DNP3/TCP, IEC 62056-21/61 (OBIS), IEC 61850, MV90 (EM920)

#### **Durability**

I/O and Comm. Port isolation: 4 kV AC















EM720

#### EM720 Wall Mount Meter

The unique "Add-On" hot-swap module concept of the EM720 allows you to configure the meter according to your changing needs, thus saving valuable time in the field or future costly replacements.

#### Models

EM720: Standard

EM720T: Includes Transient Recorder

#### **Rechargeable battery**

Up to 6 hours of full operation

#### **Dimensions**

H×W×D: 12×7×5.7" / 303×177×144 mm



#### Additional Hot Swap Modules

## **Auxiliary Power Supply Options**

4

OPERATIONAL BATTERY

- 24V DC
- 88-265V AC and 90-290V DC
- 6H battery power supply option

#### Digital Input/Output: 2DI/2DO

- Form A Relay Output 5A / 250V AC
- Form A Solid State Relay Output 0.1A / 250V AC

# PATEC COORDINATE TO SERVICE DATE OF THE PATE OF THE PA

MV90 COMPATIBLE

#### EM920 Socket Meter

The EM920 eXpertMeter™ is an advanced energy meter, exceeding Class 0.2S revenue billing requirements. The EM920 includes advanced power quality analysis to detect and record waveform events and fault currents harmful to power systems.

#### **Alarm and Control Functions**

- 16 programmable setpoints
- 2 digital inputs with 1 ms sample rate
- Up to 8 digital inputs with ½ cycle sample rate
- 1 KYZ relay output
- Up to 6 programmable relay outputs
- Up to 4 programmable analog outputs

#### **EM920 Modules**

#### **Transient Recorder**

Recording fast transients@ 1024 samples/cycle

#### Input/Output

- 6 relay outputs (2 form A, 4 form C)
- 8 digital inputs
- 4 analog outputs ±1mA
- 4 analog outputs 0-1 mA
- 4 analog outputs 0-20 mA
- 4 analog outputs 4-20 mA

#### **Auxiliary Power Supply Options**

50-288V AC and 90-290V DC

#### **Dimensions**

□ **Depth** × **Diameter**: 8.5×7" / 214.3×176.7mm. Panel mount version available.













## **SMART GRID SOLUTIONS**

#### Phasor Measurement Unit per IEEE C37.118.1

## Wide Area Monitoring Systems



- Multi-protocol: IEEEE C37.118.2 & IEC 61850-9-5
- PTP / IRIG-B micro-second time sync
- High Accuracy: steady state VTE < 0.05%
- 5 streaming slots (UDP/TCP protocol)





The electrical power grid is an ecosystem: the slightest disturbance generated in any specific location can instigate an event resulting in full power outage.

This raises the following needs:

- Prevention: responsive control
- Minimizing downtime-analysis and response
- Post-event analysis

The PMU concept, regulated in IEEE C37.118.1, provides just that and we have designed our units accordingly.

Based on the PM180 analyzer, SATEC's PMU offers two monitoring options:

M-Class (Metering Class): Advanced filtering rejects harmonic components and other oscillations, leading to high accuracy.

P-Class (Protection Class): Involves less filtering, increasing streaming speed and enabling responsive control.

For the detailed spec, please see our site

#### PTS174 / PTS175 / PTS180 / PTS PRO



#### **SENSOR OPTIONS**

Available Models per Rating:

- Model LSY15 15kV
- Model LSY25 25kV
- Model LSY35 35kV

## Pole-Top MV Monitoring with **Unique Sensors (PT/CT)** for Smart Grid Deployment

The PM175, PM180 and PRO Series can be supplied with Line Post Sensors for replacement of existing pole isolators with voltage and current sensors for MV grids of 15kV, 25kV or 35kV.

Helps Manage: Line losses

- Capacitor controls
- Voltage regulation
- Outage detection
- Load balance
- Harmonics
- Fault detection
- Power theft



## DC APPLICATION ACCESSORIES



## **DC Voltage Measurement**

#### **VRM - Voltage Regulator Module for DC Applications**



For various reasons pertaining to system optimization, it is quite common for direct current applications to involve voltage levels as high as 1,500V DC.

The SATEC VRM Module is designed to comply with such systems, connecting SATEC meters to DC voltage systems above meter rating (800-820V DC) ranging as high as 3,000V DC and above.

#### **Technical Specifications**

- Accuracy = 0.1%
- 3 Independent voltage inputs
- Terminals: Wire size: 12 AWG (up to 3.5 mm²)
- DIN-rail installation
- □ Dimensions: 127 × 75 × 52 mm
- Weight: 80 grams
- Installation: DIN-Rail only

#### DC Current Measurement

#### **Hall Effect Sensors**



SATEC supplies Hall Effect Sensors for current measurement in DC applications. This range of sensors is supplied with ratings from 100-4,000A DC.

#### **HEPS - Hall Effect Power Supply Module**



This power supply module is necessary for powering the Hall Effect Sensors and powers up to 4 sensors per unit.

#### **Technical Specifications**

#### Input

Voltage: 90-264V AC (50/60Hz)

Burden: 30 VA

Connector TypeTerminals: 2 × 7.5mm

Wire Size: 1.5-0.25mm<sup>2</sup>

#### Output

Voltage: 4 × ±15V DC (+15; 0; -15)

Power: 4 x 1.5W per each

#### Environmental

-40°C to 60°C / -40°F to 140°F

## **HACS** High Accuracy Current Sensors

## High Accuracy Current Sensors for HACS-Version SATEC Meters

- Superior accuracy
- ♣ No shorting blocks needed
- Minimal cost for retrofit installation
- Remote installation: up to 200M



SATEC's HACS CTs are compatible with the HACS version meters, which are manufactured with corresponding unique current inputs. These meter versions exist for almost all SATEC products (see list below).

ULTIMATE ACCURACY: Acting as a primary CT, with a product range of up to 3000A, there is no need for further/external CTs for measurement. These CTs feature

milliamp outputs, feeding directly into the meter, making it a "one-CT" system, thus considerably increasing accuracy.

**ULTIMATE SAFETY:** Featuring an internal electronic switch, providing an automatic protection circuit, these CTs prevent fire hazards regularly associated with disconnected CT outputs. This also saves costs, by making the installation of shorting bars unnecessary.

**REMOTE METERING**: The milliamp output mentioned is also of very low burden, making it possible to run wiring for metering loads up to 200m away, without any compromise to accuracy.



The following products can be ordered with dedicated HACS inputs rather than with the standard 1A/5A CT input:

EM13x Series	<b>PRO Series</b>
PM13x Series	PM17x Series
BFM136/BFM-II	PM180

Note: the selection of HACS varies slightly depending on your choice of instruments.

Accuracy: Solid Core: 0.1% / Split Core: 0.5%.

All HACS are supplied with 8ft/2.5m cable.

Maximum cable length: 650ft / 200m.

P/N	RATING	CORE	OPENING	i	P/N	RATING	CORE	OPENING	i
			INCH	MM				INCH	MM
CS05S	10A	Split	Ø 0.6	Ø 16	CS4	400A	Solid	Ø 1	Ø 26
CS1	100A	Solid	Ø 0.5	Ø 12	CS4L	400A	Solid	Ø 1.77	Ø 45
CS1L	100A	Solid	Ø 0.9	Ø 23	CS4S	400A	Split	1.7×1.3	43×33
CS1S	100A	Split	Ø 0.6	Ø 16	CS8	800A	Solid	4×1.3	32×100
CS1H	100A	Split	Ø 0.5	Ø 13	CS8L	800A	Solid	Ø 2.36	Ø 60
CS2	200A	Solid	Ø 0.9	Ø 23	CS8S	800A	Split	1.9×3.1	50×80
CS2S	200A	Split	0.96×0.9	25×23	CS12S	1200A	Split	3.1×4.7	80×120
CS2SL	200A	Split	1.7×1.3	43×33	CS20S	2000A	Split	3.1×6.3	80×160
CS2.5S	250A	Split	0.96×0.9	25×23	CS30S	3000A	Split	3.1×6.3	80×160

## **DISPLAYS & ACCESSORIES**

## **Displays**

The display component is modular for several SATEC devices (see below), allowing the choice to implement these either as a transducer version with no screen or to choose from a variety of displays, such as 7-segment LED display, touch-screen or multiwindow display.



RDM174 / RDM175 For PM174/5 Series



RDM180 For PM180

#### **Compatible Devices**

EM13x PM17x Series EM720/920 PM13x BFM136/BFM-II PM180

#### **Display Mounting**

SATEC displays can be directly on to a meter or connected as a remote display up to 3m away from the device (up to 10m when supported by an independent power supply).



#### **RGM180 Graphic Touch Screen**

This 5.7" color graphic touch-screen takes energy metering and power quality monitoring to a new level, displaying comprehensive information including phasor diagrams and waveforms. The RGM180 can monitor up to 32 SATEC devices over serial communication, or up to 36 devices over 10/100 Base-T ethernet.

## **Communication Converters / Gateways**

#### **ETC-II Gateway and Data-logger**



The ETC-II Data Server enables data accumulation from instruments in background mode, using Modbus protocol (as Modbus master). A total of 64 address ranges can be defined. The data is stored in a buffer where 120 16-bit registers are reserved for each server address range. Users can specify up to 120 contiguous registers (per address range) in the connected instrument, which are continuously polled and updated in the server register array. Any number of device register ranges can be defined for each instrument.

#### **ETC-I Gateway**

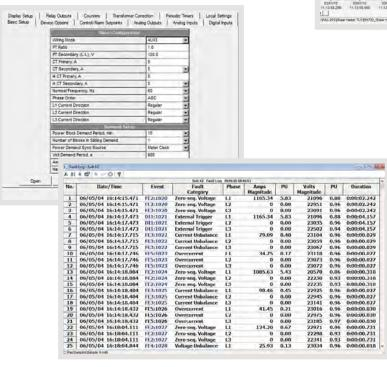


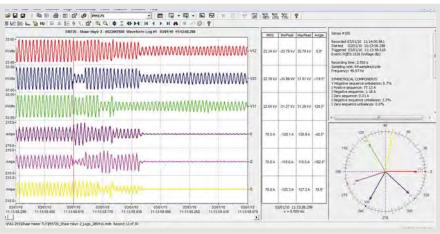
The ETC I serves as a transparent gateway, connecting several serial-communication devices to the internet, either via ETH port or via cellular communication.


## **PAS**

PAS is SATEC's comprehensive engineering and analysis software, designed to program, configure and monitor all SATEC devices. It includes a variety of additional tools to assist in system setup, such as the communication debugging module.

PAS is bundled with all SATEC instruments at no extra charge.







#### **FEATURES**

- Programming and control of all SATEC devices
- Automatic power quality reports for EN50160, IEEE 1159 & GOST 32144-2013
- Extensive graphic and reporting capabilities for waveforms and harmonics analysis
- Export COMTRADE
- PQDIF for waveforms and data logs
- Automatic device polling
- Simple off-line instrument setup

- Easy export to Word or Excel
- Self-test
- Remote device configuration
- Multiple TOU programming

#### **Comprehensive Analysis**

- Data logs—historical or current
- Trends
- Waveform analysis
- Harmonic spectrum

- Harmonics power direction
- Vector analysis/phasor diagram
- G5/4 comparison tables for HV and LV applications
- Automatic power quality and fault categorization
- Synchronized waveforms from multiple devices in a single plot
- □ ITI (CBEMA) curve
- Automatic sort and filter capabilities
- Alarms with variable setpoints

## **EXPERTPOWER**



Expertpower is a versatile online web service (SaaS) platform for energy management.

In addition to interfacing SATEC meters, Expertpower supports any type of on-line third-party equipment (e.g. electricity /water / gas meters). It is a multifunction platform for on-line monitoring and analysis of the logged data.

Expertpower plays an important part in the Industrial Internet of Things (IoT), Industry 4.0 and in Smart Grid applications (MDM, AI). Advanced protection layers ensure the cybersecurity of your data.

Expertpower is ISO 27001 certified.

#### **Energy Efficiency Optimization**

Improve energy efficiency and reduce spending by generating alerts of consumption irregularities, as well as detailed monitoring and analysis.

#### **Submetering, Billing & AMI**

Provides a powerful solution for utility billing, commercial submetering, big data management and advanced analytics.

#### **Power Quality Monitoring**

Power quality events and waveforms can be viewed and analyzed, along with standardized reports (EN50160/IEEE1159).





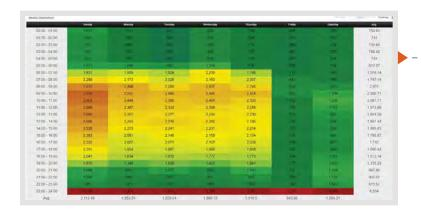








## **EXPERTPOWER**



#### **Energy Consumption Analysis**

Energy Efficiency: Reduce spending, surcharges and penalties (PF, peak demand, etc.) via analysis of irregular consumption.

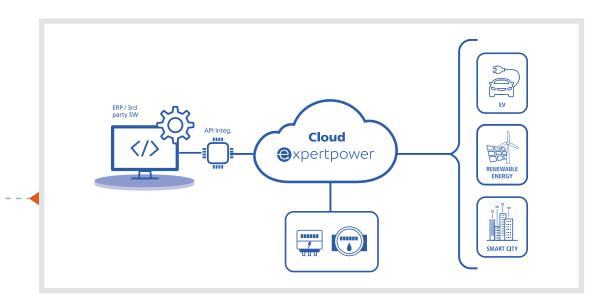
#### **Features**

- Energy intelligence dashboards with dynamic drilldown
- Online / Historical data
- Energy consumption
- Maximum demands
- Customized reports



## Meter Data Management (MDM)

- VEE
- Meter readings
- Event & tamper reports



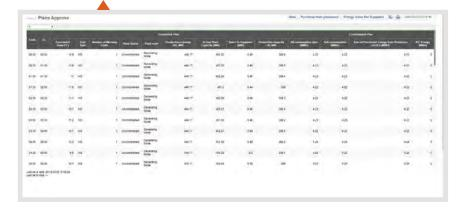
## **Distributed Energy Sources Management**

- Generate daily production forecast
- Prepare regulatory reports and planned production for submission
- Manage client billing

#### **Commercial Sub-Tenant Billing**

- Total client billing for all utilities and consumption: Electricity, Gas, Water, HVAC
- TOU billing
- Shadow billing





#### **Power Quality**

- Monitor Events and generate reports per EN50160
- Perform waveform analysis
- Export in Comtrade and PQDIF formats
- ITI (CBEMA) curve analysis

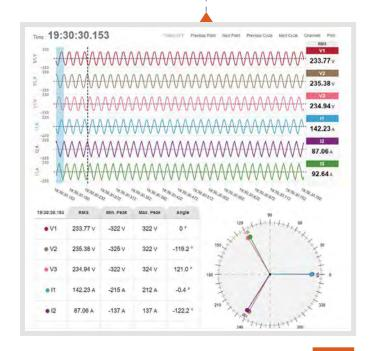


#### **Renewable Energy**

Predict generation and monitor revenue

#### **GENERAL FEATURES & SPECIFICATIONS**

- Email and SMS alerts
- Open Architecture: Standard Web service API
- Export to Excel, PDF
- Connects to Modbus, BACnet, DLMS, 3<sup>rd</sup> party devices
- Integration with 3rd party applications: BMS, SCADA, ERP
- HTTPS TLS/SSL secured



## **COMPARISON TABLE**

Note: □/\* = Option

Free control				PM	PM130/135	PRO	BFM	BFM136/11	PM17X	PM17X Series				
1		EM132	EM133	۵	ЕН	SEKIES	136	=	172ЕН	174/5	EM720	EM920	PM180	
Part	DIN Rail	•	-			•	•	•			Wall	Socket	0	Ins
Part	Panel Mount			•	•	•			•	•	Mount	0	•	tal.
Public   P	IEC 62053-22 / ANSI C12.20 (Accuracy)	0.55	0.55		0.55/0.25	0.25	0.55	0.55	0.25	0.25	0.25	0.25	0.25	N
150   150	kWh, kVARh Import & Export, kVAh	•	-			•	•	-	•	•	•			
Integration behavior of the provided by the pr	Pulse Inputs	0	-	0	0	•		0	•	•	•		•	
Oltage / Current)         (Dodge / Current)         Image / Current	TOU Tariffs	•			135: Built-in 130: Optional	•	•	•	•	•	•		٠	
oral Distortion Demand)  oral Distortion Demand D	THD (Voltage / Current)		-		•	•		0	•	•	•	-	•	Tot Di:
Part	TDD (Total Distortion Demand)		-		•	•		0	•	•	•	•	•	al Ha storti
Paramonics   40   40   40   40   40   40   40   4	K-Factor		-		•	•		0	•	•	•	-	•	rm. ion
Part	Individual Harmonics		40		40	63		25	40	20	20	50	63	
Part   Harm. Flows kW, kVARR   Part	Max. Samples per Cycle	128	128	128	128	256	64	64	128	128	1024*	1024*	1024*	
ogg         modification	Directional Harm. Flows kW, kVAR					•							•	
ogg         Telegration         T	Interharmonic Calculation									•	•			
Dodgies	Event Log		-		•	•	•	-	-	•	-	-	•	Ev
Segulation         Image: Components	Data Logs		-		•	-	•	•	•	•	•	•	•	vent,
og         Image: Log of COST R 5419-2010         Image: Log of COST R 54149-2010	PQ Log					-				•	•	-	•	
Images         Images<	Fault Log							-			-			
samps         Image: Light Scale L	Waveform Log					•		-	•	•	•	•	•	/efori
RMS Calculation       • • • • • • • • • • • • • • • • • • •	Time Stamps	•	•		•	•	•	•	•	•	•	•	•	n
Ints Ints Ints Ints Ints Ints Ints Ints	1 Cycle RMS Calculation	•	-	•	٠	•	•	•	•					
trical Components  O Reports  59 & IEEE 519 Reports  3109 / GOST R 54149-2010	½ Cycle RMS Calculation					•				•	•	•	•	P
trical Components  SO Reports  S9 & IEEE 519 Reports  1309 / GOST R 54149-2010	Transients					•				•	•	•	•	ower
E	Flicker					•				•	•	•	٠	Qual (PC
EN175	Symmetrical Components		•	•	÷	•				•	•		٠	ity Aı (A)
E010	EN50160 Reports					•				PM175	•			nalysi
	IEEE 1159 & IEEE 519 Reports									PM174			•	S
	GOST 13109 / GOST R 54149-2010									0	0		0	

			PM1	PM130/135	PRO	BFM136/II	36/11	PM17X Series	Series				
	EM132	EM133	۵	Н	SERIES	136	=	172EH	174/5	EM720	EM920	PM180	
Transformer Correction	-	•	•	•	•	•	•	-	•			•	
Transformer / Line Loss Calculations										•	-		afo ilc.
Relay Outputs	*4	1+4*	*4	*4	1+8*		18*	2+2*	2+2*	*4	1+6*	24*	Pr
Analog Outputs	*4	**	*4	*4				2*	2*		*4	* ∞	l/ ograr
Digital Inputs	12*	2+12*	12*	12*	2+24*		72*	2+2*	2+2*	4+4*	2+8*	48*	
Analog Inputs	2*	2*			*-		16*	2*	2*			12*	ble
Ethernet Port	0	0	0	0	2	0	•	0	0	0	0	•	
Dual Port Ethernet					•						-	0	Spec
USB					•		•			0	-	•	ial Co
낖		•			•					•	-	0	ommı
PROFIBUS DP	0	0	0	0				0	0				ınica
Cellular Modem	_	0	0	0		0	0	0	0	0	0	0	tions
Max. No. of Ports	2	2	2	2	9	2	2	2	2	4	5	5	
IRIG-B (GPS Time Synchronization)										0	0	0	GPS
Modbus RTU, ASCII, Modbus/TCP	-	•	•	•	•		•	-	•	•	-	•	,
DNP3.0, DNP3/TCP	-	•	•	•	•		•	-	•	•	•	•	
IEC 61850					•					0	0	0	nunic
IEC 60870-5-101/104	_	0	0	0	•		•					•	
BACnet						•	•						1
Voltage Channels	m	m	m	m	m	m	m	m	m	3+1*	3+1*	3AC+1AC/DC	Cŀ
Current Channels	m	m	m	m	4	36	18-54	m	m	4	3+1*	4/8*	Input ianne
HACS Compatible	•	•	•	•	•	HACS Only	Only	•	٠			•	ls
Auxiliary / Back-up Power Supply					•		0			Aux. PS* 6h bat.*	0	0	Aux. PS



# www.satec-global.com

North America **1 888 OK SATEC** 

satec@satecinc.com

Europe & Africa

972 2 541 1000

satec@satec-global.com

Latin America

972 2 541 1000

ventas@satec-global.com

China

86 10 8559 0609

china@satec-global.com

